

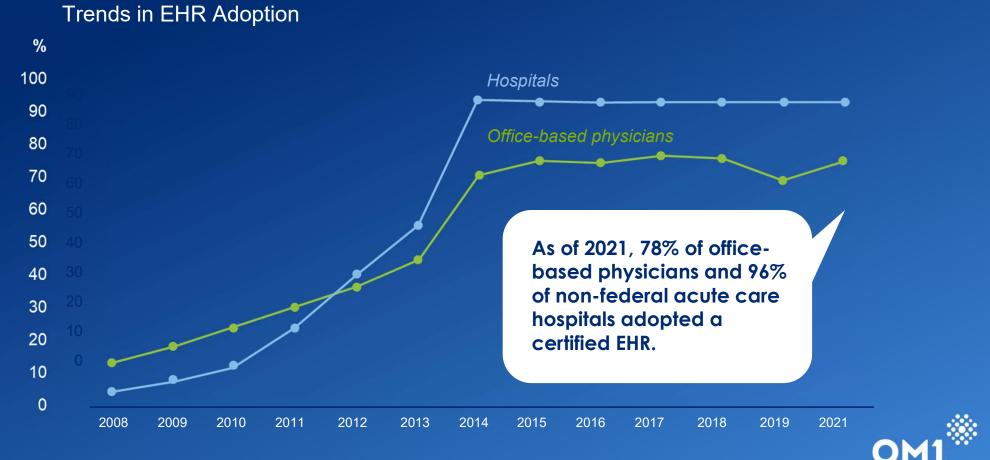


Harnessing AI to Better Understand Health, Value and Well-Being

Richard Gliklich MD, CEO, OM1

November 19, 2024


Clinical Data is both powerful and available



Missing data is the single greatest challenge to consistently using real-world data for understanding health, value and well-being

Variables thought to be critical from clinical trials (e.g. ICER reviews) are often not collected in standardized fields (i.e. hidden in notes or inaccessible documents) or sometimes not collected at all.

What options are there to fill in Missing Data?





©OM1 Confidential and Proprietary

4

What is Needed to Determine Outcomes?



What is Commonly Missing in RWD?

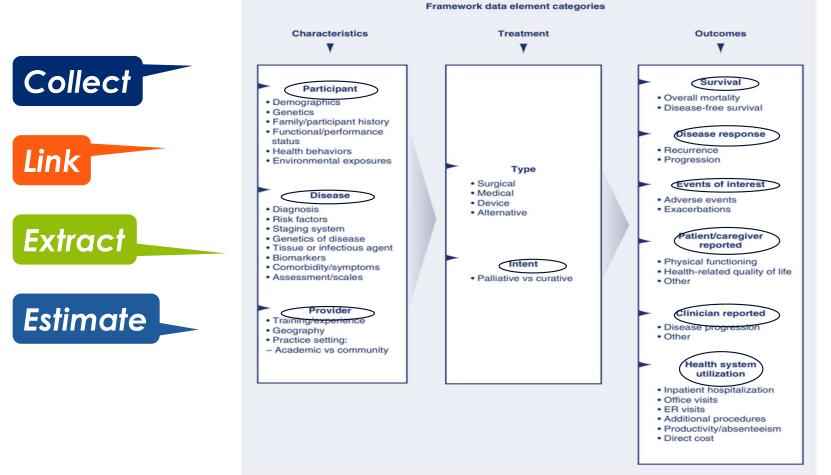
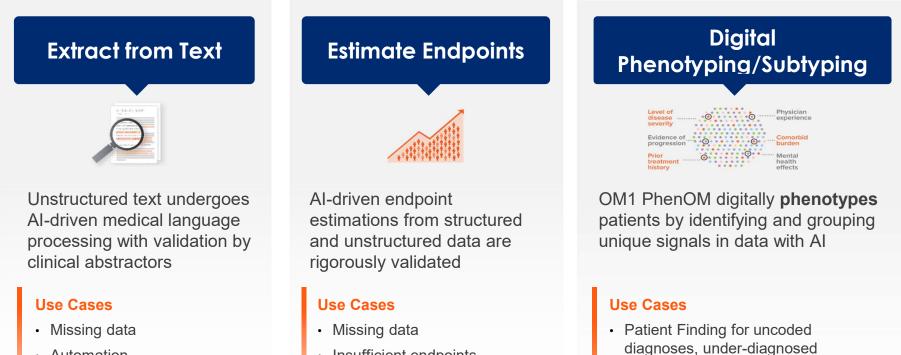




Figure 2. Outcome measures framework model.

Emerging AI Tools and Use Cases



Automation

Insufficient endpoints


• Future prediction of events, outcomes (e.g. treatment response) and utilization

patients, under-treated patients

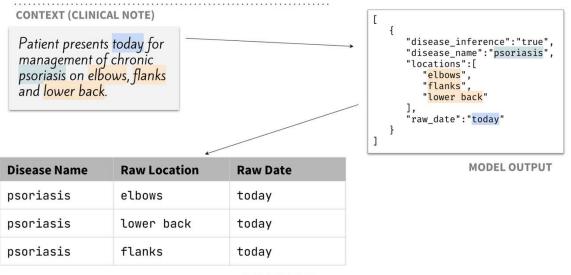


Extract: Medical Language Processing





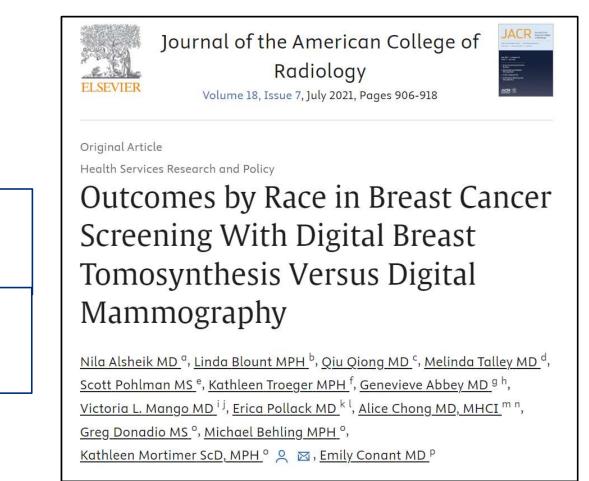
Dermatology Location - Structured Output



PARSED DATA



1.1M Women Registry in Breast Cancer Screening





©OM1 Confidential and Proprietary

~1.1M Patients

~64 facilities

AI Estimation



4x increase in timepoints

Estimating (and validating) a key outcome from a clinical encounter, when it has not been specifically reported

Results in an Increase in # patients and an increase in # timepoints

per patient create a more complete longitudinal picture

<page-header><page-header><text><text><text><text><text><text><text><text><text><text><text></text></text></text></text></text></text></text></text></text></text></text></page-header></page-header>		<text><text><text><text><text><text><text><text><text><text><text><text><text><text><text><text><text><text></text></text></text></text></text></text></text></text></text></text></text></text></text></text></text></text></text></text>
SLEDAI	EDSS	CDAI
9x increase in patients	10x increase in patients	2x increase in patients

15x increase in timepoints

10x increase in timepoints

Implications for Research Using a Lupus Dataset: Disease Activity using eSLEDAI



ORIGINAL RESEARCH

Validation of a machine learning approach to estimate Systemic Lupus Erythematosus Disease Activity Index score categories and application in a real-world dataset

Lupus

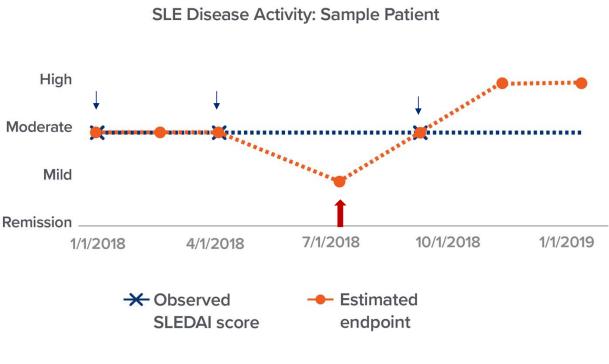
Pedro Alves,¹ Jigar Bandaria,¹ Michelle B Leavy ⁽²⁾,² Benjamin Gliklich,³ Costas Boussios,¹ Zhaohui Su,⁴ Gary Curhan²



Estimated Measures and Endpoints



- 3 observed disease activity scores were available for 2018
- Estimation yielded 7
 scores
- Validated estimated endpoints, in addition to those observed, paint a clearer picture of the patient's trajectory





Estimation and Amplification of COAs and PROs

Examples across diverse conditions

Disease	Estimated Measure	Measure Amplification	Patient Amplification	
Lupus	eSLEDAI	10x	9x	
Rheumatoid Arthritis	eCDAI	2.2x	2x	
Multiple Sclerosis	eEDSS	34x	15x	
Major Depression	ePHQ-9	14x	4x	
Schi: Hydr Reductions in Depressive Symptoms After Brexpiprazole Augmentation Among Patients with Major Depressive Disorder Receiving Antidepressant Therapy in Real-World Settings Psor Severtson SG ¹ , Hadzi Boskovic D ² , Huang D ² , Talon B ³ , Eisenberg D ³ , Kapadia S ² , Ardic F ⁴ , Awasthi S ² , Marci CD ^{1,5} AxSr				
Heart Failure	eNYHA			

Completing Data

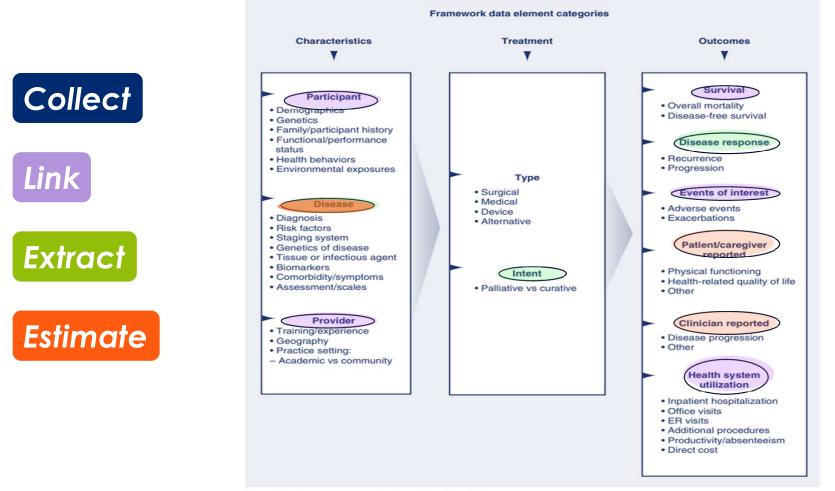
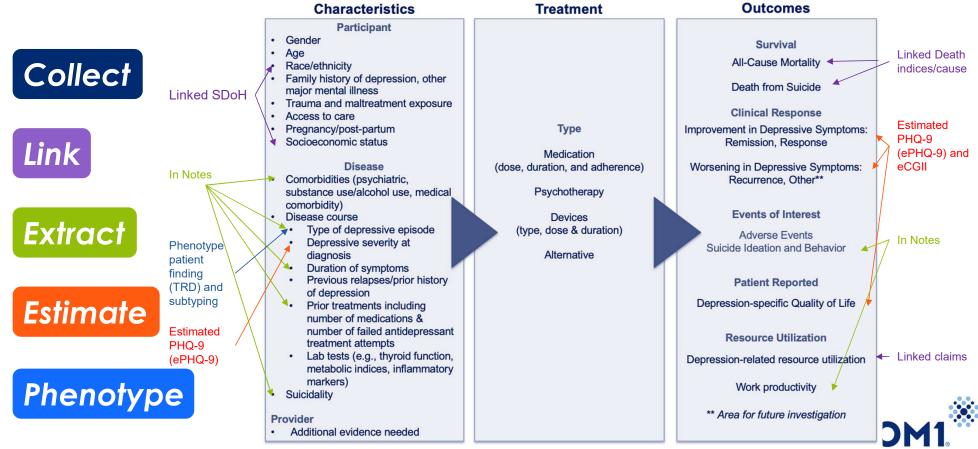




Figure 2. Outcome measures framework model.

Example: Major Depressive Disorder




From: Gliklich RE, Leavy MB, Cosgrove L et al. Harmonized Outcome Measures for Use in Depression Patient Registries and Clinical Practice. Ann Intern Med. 2020 Jun 16;172(12):803-809.

Enriched Conditions



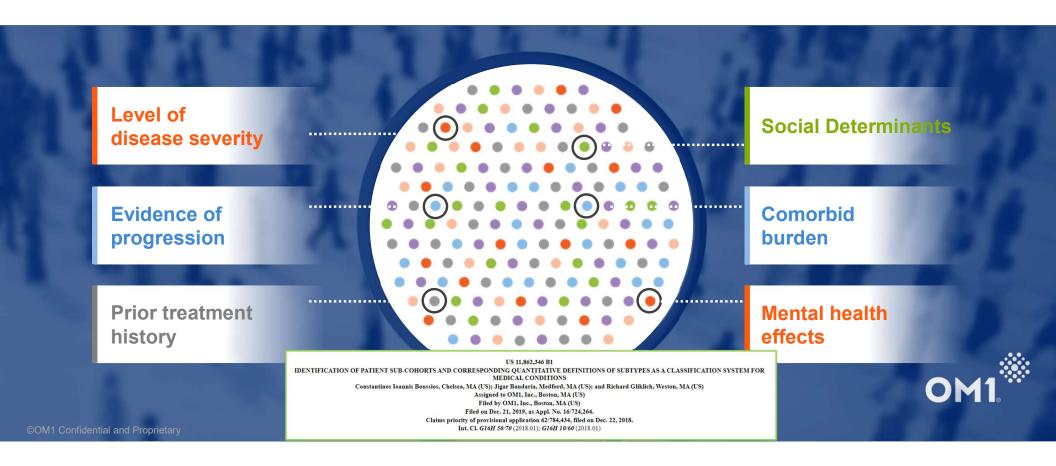
What options are there to fill in Missing Data?



PhenOM®

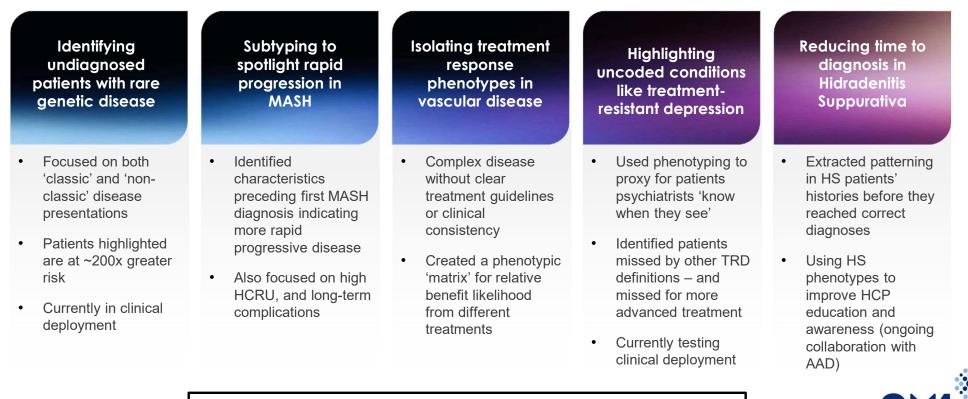
A unified digital representation of patients' 'phenotypic profile space' – a single, multipurpose assay





PhenOM Case Studies

Phenotypes and Subtypes: We've successfully used PhenOM across therapeutic areas and treatments.



US 11,862,346 B1 IDENTIFICATION OF PATIENT SUB-COHORTS AND CORRESPONDING QUANTITATIVE DEFINITIONS OF SUBTYPES AS A CLASSIFICATION SYSTEM FOR MEDICAL CONDITIONS Constantinos Ioannis Boussios, Chelsea, M (US); Jigar Bandaria, Medford, MA (US); and Richard Gliklich, Weston, MA (US) Assigned to OM1, Inc., Boston, MA (US)

Regulators Are Leaning In





The use of AI, including to facilitate data collection... are really transforming the way drugs are developed and used.


M. Khair ElZarrad, Ph.D., M.P.H, Director, Office of Medical Policy, **CDER | FDA, 2024**



Takeaways



Missing data is the achilles heel for realworld data programs



Al-powered

Extraction, Estimation and Phenotyping fill in the gaps and opens new avenues



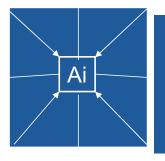
Linked data augments the patient journey



Regulatory guidance has enlightened the path



COA and PROs are often key and may need to be collected unless....



Al-powered prediction of future events, outcomes and resources will further change the paradigm